

BASS & GUITAR AMPLIFICATION



New definition of guitar amps

Until today, guitarists could only choose between two types of amplifiers: heads and combos. Now, we are introducing a completely new breed of amp: The Stomp-Head. It is a pure analog design with unprecedented light weight and small size. The amplifier can be placed either on a stage floor just beside the effects, in a traditional way on the top of the speaker cabinet or set up on an effect board. It features a built-in foot switches which allows fast channel and sound shape changes during the performance. The Stomp-Head can be used as a power-amp for another preamp.



Stomp-Head 3.BL (3 foot-switches)

Power output: 60W RMS with a power brake to 40W

2 channels: CLEAN and LEAD

3 modes: CLEAN, CRUNCH and DRIVE

3 foot-switches: CHANNEL [Clean/ Lead], CRUNCH, BOOST

LINE OUT with guitar speaker simulation

Power output selector

Speaker impedance selector: 4-8-16ohm 2 loudness modes: STUDIO / STAGE Dimensions: [H x W x D] 70 x 385 x 190 mm

Weight: 2,4kg



GUITAR AMPS

Power output: 60W RMS with a power brake to 25W 2 channels: CLEAN and LEAD

2 foot-switches: CHANNEL [Clean/ Lead], MUTE CLEAN channel controls: BASS, MIDDLE, TREBLE,

CRUNCH, VOLUME

LEAD channel controls: DRIVE, BASS, MIDDLE,

TREBLE, VOLUME

Effect loop Power output selector

Dimensions: [H x W x Dl] 80 x 270 x 190 mm

Weight: 1.8kg

Gain input boost



Stomp-Head 2.BL

(2 foot-switches)

Stomp-Head 1.BL (1 foot-switch)

Power output: 50W

Speaker impedance selector: 4-8-16ohm

2 channels: CLEAN and LEAD

3 modes: CLEAN, CRUNCH and DRIVE

1 foot-switch for channel mode: CLEAN/ LEAD Dimensions: [H x W x D] 70 x 310 x 190 mm

Weight: 2,0kg



GUITAR SPEAKER CABINE



TC-112

Power Handling: 60W/rms Impedance: 160hm Speakers: 1x12" Celestion Vintage-30 Sensitivity: 100dB Dimensions: (H-W-D) 445x485x245mm Weight: 13,5kg



TJ-112

Weight: 11,5kg

Power Handling: 70W/rms Impedance: 16ohm Speakers: 1x12" Jensen JCH12-70 Sensitivity: 96dB Dimensions: (H-W-D) 445x485x245mm





TC-212

Power Handling: 120W/rms Speakers: 2x12" Celestion Vintage-30 Dimensions: (H-W-D) 590x580x305mm Weight: 23,5kg



TJ-212

Power Handling: 140W/rms Impedance: 80hm Speakers: 2x12" Jensen JCH12-70 Sensitivity: 99dB Dimensions: (H-W-D) 590x580x305mm Weight: 18,5kg

BASS AMPS



Qube-450 silver line bass amp

450W/RMS Class-D Ultra-light and compact size. Dimensions: (H x W x D) 66x190x260mm Weight: 2.6 kg



Qube-300 black line bass amp

300W/RMS Class-D Ultra-light and compact size. Dimensions: (HxWxD) 66x200x180mm Weight: 1,7kg

THD-450 silver line bass amp



450W/RMS, Two preamps: tube simulation and transistor.

Light weight and compact size.

Dimensions: (H x W x D) 66x483x190mm, Weight: 4.0 kg

THD-450T silver line bass amp



450W/RMS, Two preamps: tube and transistor. Light weight and compact size. Dimension: (H x W x D) 66x483x190mm, Weight: 4.2 kg

TH-CROSS silver line bass amp



750W/RMS, Two preamps: tube and transistor.

3-modes: STEREO / MONO /-BIAMP

Dimensions: (H x W x D) 88x483x370mm, Weight: 11 kg

BL-450 black line bass amp



450W/RMS

Light weight and compact size.

Dimensions: (H x W x D) 66x380x180mm, Weight: 3.3 kg

BASS SPEAKER CABINETS

TS-Series Slim line speakers



TS-210N

450W/4&8ohm-100dB

2x10" NEODYMIUM

+ HF compression driver

H-W-D: 595x410x395mm

Weight: 19.7kg

NEO slim line

Fantus

TS-112N

350W/4&8ohm-98dB 1x12"NEODYMIUM + HF compression driver H-W-D: 595x410x395mm Weight: 19.7kg



TS-210F

300W/8ohm-100dB 2x10" + Ceramic Tweeter H-W-D: 595x410x395mm Weight: 21.5kg



TS-112F

250W/8ohm-97dB 1x12" + Ceramic Tweeter H-W-D: 595x410x395mm Weight: 20kg

TN-Series NEO speakers



TN-210

450W/4&8ohm-100dB 2x10" NEODYMIUM + HF compression driver H-W-D: 430x580x395mm Weight: 19.7kg



TN-112

350W/4&8ohm-98dB 1x12" NEODYMIUM + HF compression driver H-W-D: 430x580x395mm Weight: 19.7kg



TN-115

350W/4&8ohm-99dB 1x15" NEODYMIUM + HF compression driver H-W-D: 695x580x395mm Weight: 26.5kg



TN-410

900W/4&8ohm-103dB 4x10"NEODYMIUM + HF compression driver H-W-D: 695x580x395mm Weight: 30.5kg

TF-Series Freeite speakers



TF-110

200W/8ohm-94dB 1x10" + Ceramic Tweeter H-W-D: 360x505x385mm Weight: 17kg



TF-112

250W/8ohm-97dB 1x12" + Ceramic Tweeter H-W-D: 435x505x385mm Weight: 19kg



TF-115

250W/8ohm-98dB 1x15" + Ceramic Tweeter H-W-D: 565x505x385mm Weight: 20kg



TF-210

250W/8ohm-100dB 2x10" + Ceramic Tweeter H-W-D: 565x505x385mm Weight: 20.5kg

BASS COMBOS

COMBOS - SILVER LINE NEO SPEAKERS, Tube preamp



SLT-10 10"+HF (80hm)

300W/RMS

SLT-12 12"+HF (40hm) 300W/RMS



SLT-1010 2x10"+HF (4ohm) 300W/RMS

SLT-15 15"+HF (40hm) 300W/RMS

COMBOS - SILVER LINE NEO SPEAKERS



SL-10 10"+HF (80hm) 300W/RMS



SL-12 12"+HF (40hm) 300W/RMS



SL-1010 2x10"+HF (40hm) 300W/RMS



SL-15 15"+HF (40hm) 300W/RMS

COMBOS - BLACK LINE FERRITE SPEAKERS



T-10 Acoustic



BL-12 12"+HFc (80hm) 250W/RMS



BL-1010 2x10"+HFc (80hm) 250W/RMS



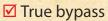
BL-15 15"+HFc (80hm) 250W/RMS

EFFECT PEDALS - SILVER LINE

EFX / PREAMPS







- **☑** 12V/ DC supply
- ✓ Analog sound design (DSP Zebu delay-reverb)
- ✓ For Guitar and Bass






Bass preamp & Di-box

EFFECT PEDALS - BLACK LINE















Taurus Artists

WWW.TAURUS-AMP.PL








Michael

Thompson


































HILLIAN TO THE

